



Provisional statistics

Statistical bulletin

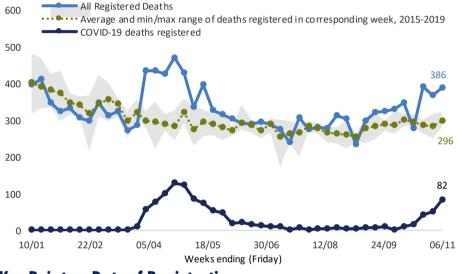
Weekly Deaths in Northern Ireland Death Registration Statistics including Covid-19 by Date of Death

Week ending 6th November 2020 (Week 44)

Section 1: Deaths by Date of Registration

In week 44, there were more deaths <u>registered</u> in Northern Ireland than there have typically been in the same week in recent years.

Figure 1: Weekly number of deaths registered in Northern Ireland



CONTENTS						
Section 1: Deaths by Date of Registration	Page					
Key points	1					
Background	2					
All deaths registered	3					
Respiratory & Covid-19 deaths	4					
All & Covid-19 deaths by sex	5					
All & Covid-19 deaths by age-group	5					
All & Covid-19 deaths by Local Gov. District	6					

Section 2: Covid-19 Deaths by Date of Death	
Key points	7
Daily & Cumulative totals	7
Covid-19 deaths by place of death	8
Care home residents by place of Covid-19 death	9
<u>Differences between NISRA & Dept. of Health statistics</u>	10
Links to relevant publications	12
<u>List of tables</u>	12
Contact details	12

Key Points — Date of Registration

- The provisional number of total deaths registered in Northern Ireland in the week ending 6th November 2020 (week 44) was 386; 18 more than in week 43 and 90 more than the 5-year average of 296 (Table 1).
- Almost two-fifths (39.1%) of all deaths in week 44 were classified as 'respiratory' (151). Please note that all Covid-19 related deaths have been included in this classification.
- There have been 14,528 deaths registered in the year-to-date, 29.0% of which (4,219) were classified as 'respiratory'. The number and proportion of respiratory deaths is higher in the year-to-date than the 5-year average (3,746; 28.3%) (Table 2).
- 82 deaths mentioning Covid-19 on the death certificate were <u>registered</u> in week 44, accounting for 21.2% of all deaths in that week and bringing the total number of Covid-19 related deaths <u>registered</u> in calendar year 2020 to 1,105.
- In the calendar year to 6th November, males and females accounted for similar proportions of all deaths registered (males: 49.8%, females: 50.2%) and Covid-19 related deaths registered (males: 51.5%; female: 48.5%) (Figure 3).
- In the calendar year to 6th November, the 75 years and over age-group accounted for almost two-thirds (64.9%) of all deaths and four-fifths (78.0%) of Covid-19 related deaths (Figure 4).
- For Covid-19 related deaths, those with an address in Belfast LGD accounted for 296 (26.8%) of the 1,105 deaths registered in the calendar year to 6th November (Figure 6).



Background

Deaths occurring in Northern Ireland are registered on the Northern Ireland General Register Office's Registration System (NIROS). Daily extracts of registration records from NIROS are processed by the NISRA Vital Statistics Unit. Provisional data on deaths registered in each week (ending on a Friday) are compiled at the end of the following week*.

Cause of death coding to the <u>ICD-10 classification</u> is carried out by the Office for National Statistics (ONS) on NISRA's behalf on a quarterly basis. This means that quarterly statistics are the first output to report deaths according to underlying cause. These statistics are currently available up to <u>Quarter 2 2020</u>. Table 4a of the routine release 'Registrar General Quarterly Report, Q3 (Jul-Sept 2020)' is being released on Wednesday 18th October at 9:30.

To meet user needs, NISRA publish timely but provisional counts of death registrations in Northern Ireland in the weekly deaths provisional dataset. Weekly totals are presented alongside a 5-year weekly average as well as the lowest and highest number of deaths for the same week over the last five years. To allow time for registration and processing, these figures are published seven days after the week ends.

Due to the coronavirus (Covid-19) pandemic, from 3rd April 2020 the NISRA weekly deaths release has been supplemented with the numbers of respiratory deaths (respiratory deaths include any death where Pneumonia, Bronchitis, Bronchiolitis or Influenza are mentioned on the death certificate); and deaths relating to Covid-19 (that is, where Covid-19 or suspected Covid-19 was mentioned anywhere on the death certificate, including in combination with other health conditions).

Background Changes to the death certification and registration process during the Covid-19 pandemic

During the Covid-19 pandemic, a number of changes have been made to the usual process of certifying and registering a death which have been enabled by the Coronavirus Act 2020. More detail is available from the Department of Health website https://www.health-ni.gov.uk/publications/covid-19-guidance-surrounding-death. This includes guidance to medical practitioners on how to complete the Medical Certificate of Cause of Death (MCCD) in Covid-19 related cases. In relation to who can complete the MCCD, upon which these weekly statistics are based, usual practice is that the MCCD must be signed by a doctor (Dr A) who has seen the deceased within the last 28 days or refer the case to the coroner. However, in the pandemic situation, if Dr A has treated the deceased within the last 28 days but is unable to complete the MCCD or it is impracticable for them to do so, another practitioner (Dr B) from the same hospital or GP practice, can complete the MCCD, provided the deceased died as a result of a natural illness and Dr B can state, to the best of their knowledge and belief, the cause of death. In the event that neither Dr A nor Dr B is able to complete the MCCD, any medical practitioner (Dr C) can complete it, as long as the death was as a result of a natural illness and they can state the cause of the death, to the best of their knowledge and belief. Dr C does not have to have treated the deceased within the last 28 days. Coroners' cases will still be treated in the usual way - more detail on this is available on page 3 of the quality and methodology background information for NI death statistics at https://www.nisra.gov.uk/sites/nisra.gov.uk/files/publications/Northern%20Ireland%20Death%20Statistics%20Qualit y%20Assessment_0.pdf.

The process by which an informant registers a death has also been adapted. Usual practice is that the informant attends their local Registration Office to register a death, bringing the MCCD with them. During the pandemic, the MCCD can be sent to the General Register Office (GRO) electronically, directly from the hospital or General Practitioner certifying the death. Information required from the informant can be provided to GRO by telephone and no signature is required from the informant.

The content of this bulletin will be kept under review and more detail may be presented over the coming weeks.

^{*} Bank Holidays or system unavailability could affect the number of registrations made within certain weeks.

Latest death registration statistics

Table 1 shows that the provisional number of deaths registered in Northern Ireland in the week ending 6th November 2020 (week 44) was 386; 18 more (+4.9%) than in week 43 and 90 more (+30.4%) than the 5-year average of 296.

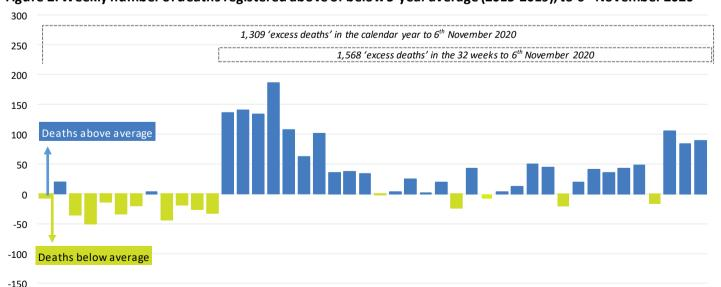
Table 1: All Deaths registered weekly in Northern Ireland, 2020^P

		2020 ^p	Previous 5 Years: 2015 - 2019 ^P			'Excess Deaths'
		Total number of	Average number of			No. of deaths year
Registration	Week ending	deaths registered	deaths registered in			to date above 5-
week	(Friday)	in week	corresponding week ²	Minimum	Maximum	year average ²
25	26/06/2020	295	270	252	292	25
26	03/07/2020	289	288	266	303	1
27	10/07/2020	275	255	172	300	20
28	17/07/2020	240	264	237	298	-24
29	24/07/2020	307	265	203	288	42
30	31/07/2020	273	282	273	298	-9
31	07/08/2020	280	276	264	291	4
32	14/08/2020	278	265	238	284	13
33	21/08/2020	313	263	235	280	50
34	28/08/2020	303	259	223	301	44
35	04/09/2020	234	255	243	265	-21
36	11/09/2020	296	276	237	305	20
37	18/09/2020	322	282	247	324	40
38	25/09/2020	323	288	272	298	35
39	02/10/2020	328	286	263	324	42
40	09/10/2020	348	300	282	318	48
41	16/10/2020	278	295	282	316	-17
42	23/10/2020	391	286	283	299	105
43	30/10/2020	368	284	252	318	84
44	06/11/2020	386	296	279	320	90
Year-to-date	(week 1-44) Total	14,528	13,219			1,309

Note: statistics for the full year are available in the accompanying spread sheet.

Over the last thirty-two weeks (since the pandemic began), 1,568 'excess deaths' (i.e. deaths above the average for the corresponding weeks in previous years) have been registered in Northern Ireland, with the number of excess deaths in the year to date totalling 1,309. In terms of the year-to-date figures (weeks 1 to 44), the total number of deaths registered (14,528) is 9.9% higher than the 5-year average (13,219).

Figure 2: Weekly number of deaths registered above or below 5-year average (2015-2019), to 6th November 2020



 $10/01\ 24/01\ 07/02\ 21/02\ 06/03\ 20/03\ 03/04\ 17/04\ 01/05\ 15/05\ 29/05\ 12/06\ 26/06\ 10/07\ 24/07\ 07/08\ 21/08\ 04/09\ 18/09\ 02/10\ 16/10\ 30/10$ Weeks ending (Friday)

P Weekly published data are provisional.

¹ These data are based on registration dates of deaths, not occurrences. The majority of deaths are registered within five days in Northern Ireland.

² The 5-year average is not a whole number so comparisons with 2020 week-on-week can vary by up to one death due to rounding.

Table 2 shows that the number of death registrations mentioning Covid-19 on the death certificate reached 1,105 in the week ending 6th November. The total in week 44 was 82; this is the fifth consecutive weekly increase in Covid-19 related deaths and is similar to numbers last reported in early May 2020.

In week 44, 39.1% of all deaths registered mentioned terms relating directly to respiratory causes on the death certificate. (Covid-19 deaths are included in the respiratory category). The number and proportion of respiratory deaths is above the 5-year average for the same week.

There have been 4,219 respiratory deaths registered in the year-to-date. This total number of respiratory deaths is higher in the year-to-date than the 5-year average (3,746) while the proportion is only slightly higher (29% compared to 28.3%).

Table 2: Covid-19 and respiratory deaths registered weekly in Northern Ireland, 2020 P

			2020°				Previous	5 Years:	
				2015 -	2019 ^p				
						Average number of			
			Covid-19 ²	Respir	ratory ³		respiratory death		
		Total number of	deaths	•	egistered		registered in		
Registration	Week ending	deaths registered	registered		(2020 ^P)		corresponding wee		
week	(Friday)	in week	in week	N	%		N	%	
11	20/03/2020	271	1	84	31.0%		95	32.0%	
12	27/03/2020	287	9	77	26.8%		98	30.7%	
13	03/04/2020	434	55	129	29.7%		91	30.4%	
14	10/04/2020	435	76	162	37.2%		87	29.5%	
15	17/04/2020	424	101	179	42.2%		81	28.0%	
16	24/04/2020	470	128	206	43.8%		78	27.5%	
17	01/05/2020	427	124	180	42.2%		88	27.5%	
18	08/05/2020	336	84	130	38.7%		80	29.2%	
19	15/05/2020	396	74	136	34.3%		74	25.2%	
20	22/05/2020	325	53	90	27.7%		80	27.6%	
21	29/05/2020	316	49	105	33.2%		79	28.3%	
22		304	20	64	 		79		
	05/06/2020				21.1%			26.2%	
23	12/06/2020	292	21	69	23.6%		78	26.6%	
24	19/06/2020	290	17	68	23.4%		71	24.8%	
25	26/06/2020	295	12	79	26.8%		75	27.9%	
26	03/07/2020	289	11	63	21.8%		71	24.6%	
27	10/07/2020	275	9	61	22.2%		62	24.5%	
28	17/07/2020	240	2	51	21.3%		70	26.7%	
29	24/07/2020	307	7	60	19.5%		61	23.0%	
30	31/07/2020	273	1	44	16.1%		71	25.2%	
31	07/08/2020	280	5	76	27.1%		71	25.8%	
32	14/08/2020	278	4	62	22.3%		71	26.7%	
33	21/08/2020	313	6	74	23.6%		67	25.4%	
34	28/08/2020	303	4	62	20.5%		66	25.4%	
35	04/09/2020	234	3	49	20.9%		68	26.6%	
36	11/09/2020	296	7	92	31.1%		68	24.6%	
37	18/09/2020	322	8	79	24.5%		72	25.4%	
38	25/09/2020	323	9	86	26.6%		72	24.9%	
39	02/10/2020	328	2	71	21.6%		77	26.8%	
40	09/10/2020	348	11	89	25.6%		79	26.2%	
41	16/10/2020	278	17	81	29.1%		83	28.2%	
42	23/10/2020	391	42	128	32.7%		70	24.6%	
43	30/10/2020	368	51	124	33.7%		78	27.4%	
44	06/11/2020	386	82	151	39.1%		82	27.8%	
Year-to-date	(week 1-44) Total	14,528	1,105	4,219	29.0%		3,746	28.3%	

Note: Statistics for the full year are available in the $\,\underline{\text{accompanying spread sheet}}$

^P Weekly published data are provisional.

¹ These data are based on registrations of deaths, not occurrences. The majority of deaths are registered within five days in Northern Ireland.

² Covid-19 deaths include any death where Coronavirus or Covid-19 (suspected or confirmed) was mentioned anywhere on the death certificate.

³ Respiratory deaths include any death where terms directly relating to respiratory causes were mentioned anywhere on the death certificate (this includes Covid-19 deaths). This is not directly comparable to the ONS figures relating to 'deaths where the underlying cause was respiratory disease'.

⁴ Figures may not sum due to rounding.

Deaths registered by sex

In the calendar year to 6th November 2020, males and females accounted for a similar proportion of all deaths registered (males: 49.8%, females: 50.2%), and Covid-19 related deaths registered (males: 51.5%; female 48.5%). A weekly breakdown by sex is provided in the accompanying spreadsheet.

All Deaths Covid-19 Deaths Female Male Year-to-date to Male 536 7,235 Year-to-date to 569 6th November 48.5% 49.8% 51.5% 6th November 2020 2020

Figure 3: All deaths and Covid-19 deaths registered by sex, year-to-date 2020

Deaths registered by age-group

In the calendar year to 6th November, the 75 years and over age-group accounted for two-thirds (64.9%) of all deaths and four-fifths (78.0%) of Covid-19 related deaths.

The 64 Covid-19 related deaths registered among those aged 75+ in week 44 (see <u>accompanying spreadsheet</u>) equated to 24.2% of all deaths registered for this age-group during the week (down from a peak of 34.8% in week 17).

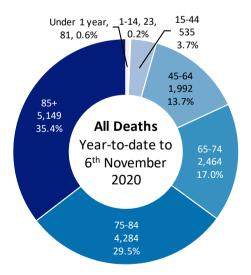
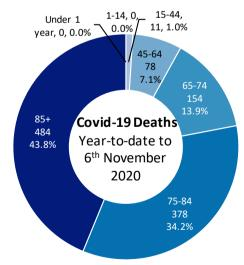


Figure 4: All deaths and Covid-19 deaths registered by age-group, year-to-date 2020



Deaths registered by Local Government District*

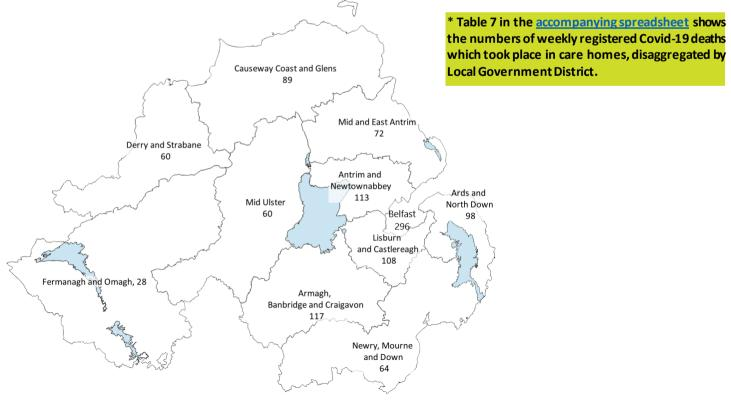
Those with an address* in Belfast Local Government District (LGD) accounted for around one in five of all 14,528 deaths registered in the calendar year to 6th November 2020 (2,934; 20.2%).

Figure 5: All deaths registered by LGD, year-to-date 2020 Causeway Coast and Glens 1014 Mid and East Antrim Derry City and Strabane Antrim and Mid Ulster Ards and North Down Lisburn and Castlereagh Fermanagh and Omagh Armagh City Banbridge and Craigavon Newry, Mourne and Down

* The LGD data provided are based on the usual address of the deceased, recorded on the death certificate. Where the deceased was usually resident in NI and a home address was provided, the deceased's usual postcode has been mapped to an LGD area. If the usual address was not provided or the deceased was usually resident outside of Northern Ireland, the place of death address is used (this is approximately 0.4% of deaths per year). Age standardised mortality rates for the period March - August 2020 are available at https://www.nisra.gov.uk/publications/monthlydeaths.

For Covid-19 related deaths, those with an address* in Belfast LGD accounted for 296 (26.8%) of the 1,105 deaths registered in the calendar year to 6th November. Fermanagh & Omagh LGD had the fewest Covid-19 related deaths registered up to 6th November (28).

Figure 6: Covid-19 deaths registered by LGD, <u>year-to-date</u> 2020

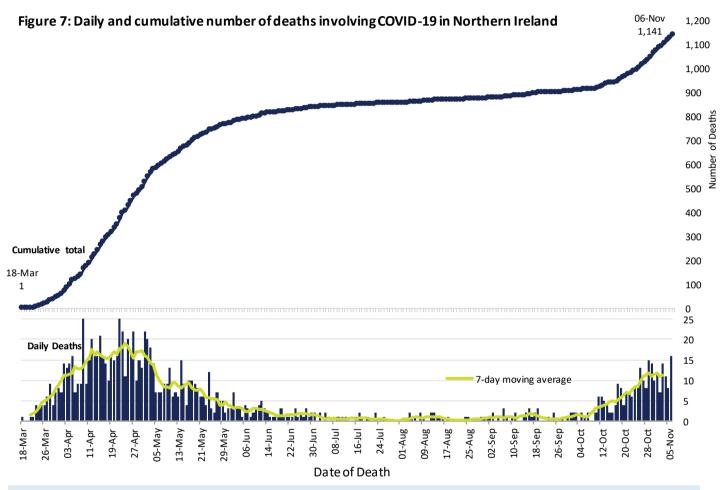


Page 6

Section 2: Covid-19 Deaths by <u>Date of Death</u>

This section of the bulletin provides provisional, updated totals of Covid-19 **deaths occurring (based on the date of death)** up to 6th November, taking account of the latest available death registrations up to and including 11th November 2020.

Overall, 1,141 Covid-19 related deaths had occurred in Northern Ireland by 6th November, 78 of which occurred in the week ending 6th November. Thursday 9th April and Wednesday 22nd April saw the greatest number of Covid-19 deaths (25) occurring in a single day. A simple 7 day moving average shows the trend in Covid-19 deaths by smoothing daily fluctuations.



Key Points - Covid-19 deaths based on date of death1

- 1,141 deaths mentioning Covid-19 on the death certificate have occurred in total, to 6th November (including those registered up to and including 11th November). The comparative number of deaths reported by the Department of Health (DoH) to 6th November² was 772 (see page 9 for definitions).
- Of the 1,141 total deaths involving Covid-19 occurring up to 6th November, 665 (58.3%) occurred in hospital³, 394 (34.5%) occurred in care homes, nine (0.8%) occurred in hospices and 73 (6.4%) occurred at residential addresses or another location (Figure 8).
- The 403 deaths in care homes and hospices involved 97 separate establishments.
- The week ending 30th October saw the largest weekly number of Covid-19 related hospital deaths since the start of the pandemic (58), while the 17 Covid-19 related deaths occurring in care homes in the week ending 6th November corresponded to totals previously seen towards the end of May.

¹The majority of deaths are registered within five days in NI; data based on date of death are subject to ongoing change.

²Responsibility for reporting daily death figures moved from the Public Health Agency to the Department of Health on 19th April. Figures based on deaths that occurred up to 6th November but including revisions to 11th November, to account for delayed notifications.

³To aid comparison, the most recent Registrar General Annual Report notes that in 2018, 48% of all deaths occurred in hospital and 19% in care/ nursing homes: https://www.nisra.gov.uk/publications/registrar-general-annual-report-2018-deaths

Covid-19 deaths occurring by place of death

Of the 1,141 total deaths involving Covid-19 occurring up to 6th November, 665 (58.3%) occurred in hospital, 394 (34.5%) occurred in care homes, nine (0.8%) occurred in hospices and 73 (6.4%) occurred at residential addresses or another location.

Figure 8: Cumulative number of Covid-19 related deaths occurring by Place of Death in Northern Ireland, to 6th November 2020

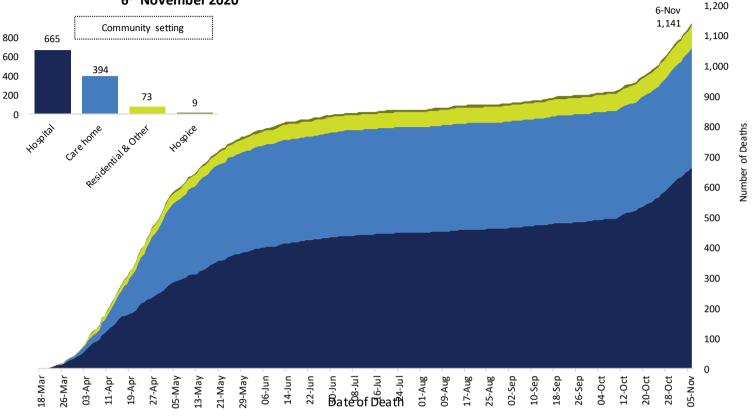


Table 3: Number of Covid-19 related deaths occurring each week, by Place of Death to 6th November 2020

	Но	spital	Care home ¹ Hospice Residential & 'Other		itial & 'Other'	Total				
Week ending	N	%	N	%	N	%	N	%	N	%
26/06/2020	8	80.0%	2	20.0%	0	0.0%	0	0.0%	10	100%
03/07/2020	9	81.8%	2	18.2%	0	0.0%	0	0.0%	11	100%
10/07/2020	3	75.0%	1	25.0%	0	0.0%	0	0.0%	4	100%
17/07/2020	5	100.0%	0	0.0%	0	0.0%	0	0.0%	5	100%
24/07/2020	2	50.0%	2	50.0%	0	0.0%	0	0.0%	4	100%
31/07/2020	1	100.0%	0	0.0%	0	0.0%	0	0.0%	1	100%
07/08/2020	3	75.0%	0	0.0%	0	0.0%	1	25.0%	4	100%
14/08/2020	5	62.5%	2	25.0%	0	0.0%	1	12.5%	8	100%
21/08/2020	3	100.0%	0	0.0%	0	0.0%	0	0.0%	3	100%
28/08/2020	2	100.0%	0	0.0%	0	0.0%	0	0.0%	2	100%
04/09/2020	5	83.3%	0	0.0%	0	0.0%	1	16.7%	6	100%
11/09/2020	6	75.0%	1	12.5%	0	0.0%	1	12.5%	8	100%
18/09/2020	6	66.7%	3	33.3%	0	0.0%	0	0.0%	9	100%
25/09/2020	5	83.3%	1	16.7%	0	0.0%	0	0.0%	6	100%
02/10/2020	6	100.0%	0	0.0%	0	0.0%	0	0.0%	6	100%
09/10/2020	5	71.4%	0	0.0%	0	0.0%	2	28.6%	7	100%
16/10/2020	24	88.9%	1	3.7%	0	0.0%	2	7.4%	27	100%
23/10/2020	33	73.3%	8	17.8%	0	0.0%	4	8.9%	45	100%
30/10/2020	58	76.3%	12	15.8%	1	1.3%	5	6.6%	76	100%
06/11/2020	55	70.5%	17	21.8%	0	0.0%	6	7.7%	78	100%
Year-to-date (week 1-44) Total	665	58.3%	394	34.5%	9	0.8%	73	6.4%	1,141	100%

¹Includes deaths in care homes only. Care home residents who have died in a different location will be counted elsewhere in this table. Note: Statistics for the full year are available in the <u>accompanying spread sheet</u>

Covid-19 deaths of care home residents by place of death

This section refers to deaths of care home residents, where either (a) the death occurred in a care home, or (b) the death occurred elsewhere but the place of usual residence of the deceased was recorded as a care home. The statistics will not capture those cases where a care home resident died in hospital or another location and the usual address recorded on their death certificate is not a care home. In relation to part (b) of this definition, no assumptions can be made about where or when the deceased contracted Covid-19 (and all figures include probable or suspect cases).

Based on the definition above, there have been 496 deaths of care home residents involving Covid-19 in the year to date to 6th November 2020, which is 43.5% of all COVID-19 related deaths. Of the 496 deaths, 79.4% (394) occurred in a care home, with the remaining 102 occurring in hospital (Figure 9).

Of the total deaths involving Covid-19 which occurred in hospital (665) (Table 3), 15.3% (102) were accounted for by care home residents. (Further information in Table 9 of accompanying spreadsheet)

90 82 75 80 70 65 Hospital 20.6% 60 50 Year-to-date to 40 6th November 2020 30 20 Care home 79.4% 10 0 > 09/10 > 02/10 1 25/09 1 18/09 1 11/09 > 04/09 28/08 17/07 31/07 05/06 29/05 22/05 15/05 03/07 26/06 24/07 Week Ending (Date of Death)

Figure 9: Care home residents: Covid-19 deaths occurring by place of death, weekly and year-to-date 2020

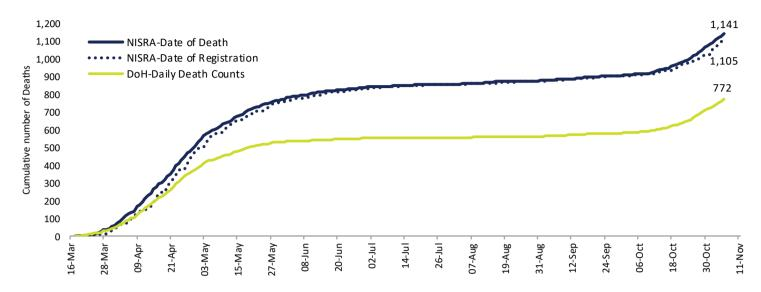
Differences between NISRA's death registration statistics and the Department of Health's daily statistics

- The daily Northern Ireland Government updates provided by the Department of Health (DoH) (https://www.health-ni.gov.uk/news) count the number of deaths reported by health trusts, where the deceased had a positive test for Covid-19 and died within 28 days, whether or not Covid-19 was the cause of death. DoH figures will not capture all deaths that do not meet this definition. These data are important because they are available earlier, and therefore give a quicker indication of what is happening day by day and are broadly comparable with the figures released daily in other parts of the United Kingdom (UK). The DoH reported 772 deaths associated with Covid-19 by 6th November 2020. This figure includes revisions up to 11th November to account for delayed notifications. Responsibility for reporting the daily updates moved from the Public Health Agency (PHA) to the DoH on 19th April.
- NISRA weekly provisional death statistics, which are based on death registration information collected by the General Register Office, count all deaths where Covid-19 was mentioned on the death certificate by the doctor who certified the death, whether or not Covid-19 was the primary underlying cause of death. The figures include cases where the doctor noted that there was suspected or probable coronavirus infection involved in the death. As a result the weekly totals will usually be higher than the relevant daily figures because the DOH daily updates only include those who have tested positive for the virus. The NISRA figures include all deaths that occur outside hospital and are comparable with weekly statistics produced by the Office for National Statistics and National Records Scotland. NISRA figures published today show the total number of Covid-19 related deaths registered by 6th November was 1,105. Deaths statistics based on date of registration will be subject to only minimal change.
- NISRA separately publishes the Registrar General Quarterly Report, provisional figures for which are available up to June 2020 (figures for July to September 2020 will be published on 18th November 2020) and which include cause of death information. These show that the total number of deaths in calendar year to 30th June 2020, with an underlying cause of death of Covid-19 was 754. In comparison, the weekly death statistics, which count the number of deaths where Covid-19 was mentioned on the death certificate, reported that in the same period there had been 830 deaths involving Covid-19. This means that Covid-19 was the underlying, primary cause of death in 90.8 percent of all deaths which mentioned Covid-19 on the death certificate.
- By analysing the registration based data using the date the death occurred (rather than date of registration with the General Register Office), the statistics show that 1,141 deaths associated with Covid-19 had occurred by 6th November. This figure is based on deaths registered up to 11th November 2020 and is the most appropriate figure to use to understand additional deaths beyond those reported via the DoH daily bulletin. However it is also subject to ongoing change as not all deaths which occurred by 6th November 2020 will have been registered at the time of publishing these statistics.

Figure 10 below graphically demonstrates the cumulative number of deaths involving Covid-19 in Northern Ireland using different data sources up to 6th November 2020.

The latest NISRA figures show that, by 6th November 2020, 1,141 deaths had occurred involving Covid-19, based on registrations up to 11th November 2020. DoH figures available for the same period show a total of 772 deaths.

Figure 10: Cumulative number of deaths involving COVID-19 in Northern Ireland using different data sources up to 6th November 2020¹



¹ Responsibility for reporting daily figures moved from the PHA to the Department of Health on 19th April. These figures are based on deaths that occurred up to 6th November and include revisions up to 11th November, to account for delayed notifications.

Links to relevant publications

Deaths registered weekly in England & Wales

https://www.ons.gov.uk/peoplepopulationandcommunity/birthsdeathsandmarriages/deaths

Weekly Data on Deaths Registered in Scotland

https://www.nrscotland.gov.uk/statistics-and-data/statistics/statistics-by-theme/vital-events/general-publications/weekly-and-monthly-data-on-births-and-deaths-registered-in-scotland

Vital statistics (Central Statistics Office, Ireland)

https://www.cso.ie/en/statistics/birthsdeathsandmarriages/

Northern Ireland Department of Health daily Covid-19 figures https://www.health-ni.gov.uk/news and daily dashboard

Number of coronavirus (Covid-19) cases and risk in the UK

https://www.gov.uk/guidance/coronavirus-covid-19-information-for-the-public

Covid-19 Health Surveillance Monitor (Ireland)

https://www.gov.ie/en/service/0039bc-view-the-covid-19-coronavirus-dashboard-showing-the-latest-stats-and/

List of Tables

Data accompanying this bulletin are available from the <u>NISRA website</u> in Excel format. The spread sheet includes the following tables.

- Table 1: Deaths registered each week in Northern Ireland, 2020
- Table 2: Deaths registered each week in Northern Ireland, age by sex, 2020
- Table 3: Deaths registered in Northern Ireland, by Local Government District (LGD), 2020
- Table 4: Deaths registered in Northern Ireland, by place of death, 2020
- Table 5: Covid-19 related deaths registered each week in Northern Ireland, age by sex, 2020
- Table 6: Covid-19 related deaths registered in Northern Ireland, by Local Government District (LGD), 2020
- Table 7: Covid-19 related deaths registered in Northern Ireland, by place of death, 2020
- Table 8: Covid-19 related care home deaths registered in Northern Ireland, by Local Government District (LGD), 2020
- Table 9: Covid-19 related deaths registered by date and place of death in Northern Ireland, 2020
- Table 10: Covid-19 related death occurrences by week of death in Northern Ireland, 2020
- Table 11: Covid-19 related death occurrences in Northern Ireland, by week of death and place of death, 2020
- Table 12: Covid-19 related deaths of care home residents in Northern Ireland, by place of death
- Table 13: Covid-19 related deaths: occurrences by date and place of death in Northern Ireland, 2020

Contact Details

We welcome feedback from users, please contact NISRA Vital Statistics,

Northern Ireland Statistics and Research Agency,

Colby House, Stranmillis Court,

Belfast BT9 5RR

E-mail: demography@nisra.gov.uk Telephone: +44 (0)300 200 7836

Twitter: @NISRA

https://www.nisra.gov.uk/statistics

Next publication: 20th November 2020



This is a National Statistics publication.

National Statistics are produced to high professional standards set out in the <u>Code of Practice for Official Statistics</u>. They are produced free from any political interference.

The UK Statistics Authority has designated these statistics as National Statistics, in accordance with the Statistics and Registration Service Act 2007 and signifying compliance with the Code of Practice for Official Statistics.

Designation can be broadly interpreted to mean that the statistics:

- meet identified user needs
- are well explained and readily accessible
- are produced according to sound methods
- are managed impartially and objectively in the public interest

Once statistics have been designated as National Statistics it is a statutory requirement that the Code of Practice shall continue to be observed.